

HEALTH NEEDS ASSESSMENT 2018



RICHMOND



# **Contents**

Community Health Needs Assessment Committee	3
Introduction	4
Organization Description	4
Service Area	7
Mission, Vision, and Values	9
Purpose	9
Executive Summary	10
Framework	10
Profile of the Community	11
Demographics and Socioeconomics	11
Mortality	13
Cancer Incidence Rates	13
Health Statistics and Rankings	14
Primary Data	15
Community Healthcare Resources	15
Committee Discussion	16
Prioritized Health Issues	17
Strategic Implementation Plan	18
Communications Plan	19
Conclusions	20
Appendix A – Data Sources	21
Health Departments	21
National Sources	21
State Sources	22
Appendix B – 2018 Baptist Health Richmond Public Survey Instrument	23
Appendix C – 2015 – 2018 SIP Results	37
Appendix D = 2017 Baptist Health Richmond, Community Benefit Report Summary	39



# **Community Health Needs Assessment Committee**

Name Title

Greg Gerard President, Baptist Health Richmond

Chris Holcomb

Exec. Dir., Behavioral Health, Baptist Health Richmond

Director, Emergency Dep., Baptist Health Richmond

Director, Case Management, Baptist Health Richmond

Jill Williams

Admin. Asst., PAT Regulatory, Baptist Health Richmond

Gary Barnes Director, Planning

Brittany Deppen Specialist, Planning and Business Development



#### Introduction

This Community Health Needs Assessment provides the foundation for Baptist Health Richmond and other local organizations to strategically plan services and improve the health of the community we serve. This document builds on Baptist Health Richmond's second Community Health Needs Assessment, published in August 2015

#### **Organization Description**

#### **Baptist Health Richmond**

Baptist Health Richmond is a fully accredited, non-profit 501 (c) (3) hospital in Richmond, Kentucky. Licensed for 105 beds, Baptist Health Richmond is a rural, acute care facility that serves about 75,000 patients a year. Established in 1892, the hospital has served Madison and surrounding counties with primary and secondary services for more than a century.

Its core programs include inpatient, outpatient, diagnostic and community services. Its doctors provide care in 20 specialty areas, and have five board-certified hospitalists. It offers cardiac rehabilitation; occupational, physical and respiratory therapy; and women's health and childbirth services. Staffed with board-certified emergency physicians and nurses, the Emergency Department treats more than 31,000 patients a year and trains for disaster preparedness annually with the federal government's Chemical Stockpile Emergency Preparedness Program (CSEPP). The hospital offers outpatient surgery and infusion services on campus. The diagnostic services include a clinical laboratory, CT, MRI and radiologic imaging, nuclear medicine, cardiac catheterization, angioplasty, and sleep disorders.

The original hospital mission—to care for all members of our community regardless of their race, creed or ability to pay—still guides the hospital today. Seventy-five thousand patients sought care at Baptist Health Richmond last year; many of them were among the area's rural poor. More than one third of its patients are from low-income households or underserved populations, and 97% of them live in Appalachia.

The hospital is an active community partner, working with local government, businesses and civic organizations, education systems, and social service agencies to strengthen the community and provide opportunities for those less fortunate. The hospital participates in Bowl for Kids' Sake, Paint the Town Pink, Salvation Army holiday meal bags, hosts blood drives, supports the United Way and offers a Patient Assistance Fund. The hospital also offers numerous free health care classes, medical screenings and health fairs, and the staff members serve on boards and local committees, speak at meetings, and give freely of their time as volunteers. Last year, Baptist Health Richmond contributed more than \$14 million in free health education classes, screenings, services and other community benefits expenses. That includes the more than \$175,000 invested in preparing regional students to enter the workplace through education, clinical rotations and preceptor programs.



Less visible services are freely given as well. Volunteers are on hand daily to visit with patients, deliver mail and run errands for them. They form the hospital's board of directors, staff the gift shop and organize events to raise money for hospital needs. Through their kindness, teddy bears are provided for young patients to ease the emotional trauma often associated with a child's hospital visit. Coloring books, crayons and small toys are given to young patients and visitors to help pass the time. If families staying with loved ones cannot afford to buy food, meals are provided. Volunteers craft hand-made gowns for burial of perinatal losses. Financial assistance for critical medications is also provided through the case management department.

#### **Community Served**

Baptist Health Richmond is located in Richmond, Kentucky. Richmond is the county seat of Madison, one of Kentucky's larger counties, and is located in the Appalachian region of the state. Interstate 75 bisects the county from North to South and runs through both Richmond, the county seat, and Berea, the county's other principal city. Richmond lies about 40 minutes south of Lexington (26 miles) and 90 minutes southeast of Louisville (103 miles). It is 106 miles south of Cincinnati, Ohio and 147 miles northwest of Knoxville, Tennessee.

Originally part of Virginia, Madison became one of Kentucky's original counties in 1792. Today, it is a blend of urban, suburban, and rural environments measuring 443 square miles, 441 of which is land and two is covered in water. Two major cities and several smaller communities make up the county. The centrally located city of Richmond was established in 1798, and Berea was incorporated in 1854 near the southern boundary of the county. Both cities lie along Interstate 75. In addition to the two cities, there are also several distinctive communities, among them Boonesboro, Waco, Baldwin, Union City, Kirksville, Kingston, Bybee, and a portion of Paint Lick, which also lies in neighboring Garrard County. Bybee is widely known for its distinctive pottery and the Berea area is recognized nationwide for its crafts and artisans.

Madison County is one of Kentucky's fastest growing areas. According to the U.S. Census Bureau, the population of Madison County in 2017 was 90,128 and that is projected to increase to 94,196 by 2022. Richmond is the seventh largest city in Kentucky with a population of 31,364, and Berea's population has increased to 13, 561. The population is predominantly white, followed by African-Americans, Hispanic and Latinos, and people who reported being two or more races. There are only a few reported American Indians and Asians.

Madison County is home to Eastern Kentucky University, Berea College and Madison County Schools. Eastern Kentucky University offers more than 160 degree programs at the associate, baccalaureate, master's and doctoral levels. Its five academic colleges include Arts and Sciences, Business and Technology, Health Sciences, Education and Justice and Safety. Student enrollment in the fall of 2016 was 16,954.



Berea College is a liberal arts college offering bachelor degrees in 32 majors as well as independent student-designed majors and a dual degree engineering program in cooperation with Washington University, St. Louis and the University of Kentucky. Enrollment for the 2016 semester was approximately 1,600 undergraduates, representing nearly every U.S. state and 60 foreign countries. Seventy percent (70%) of the student body is from Kentucky or Appalachia

#### **Baptist Health**

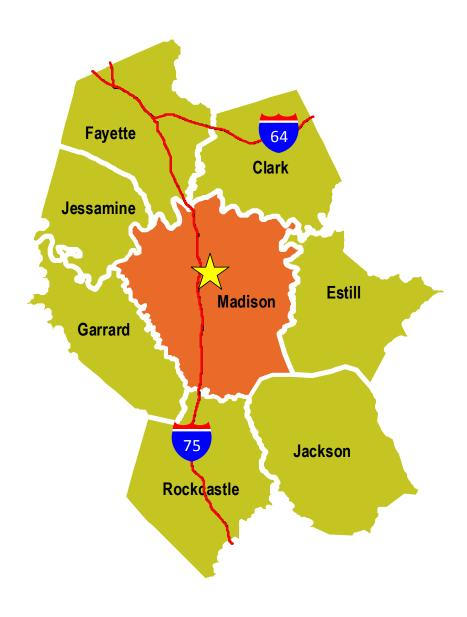
Baptist Health Richmond is part of Baptist Health, a not-for-profit, 501(c)(3) healthcare corporation that owns and operates eight hospitals with 2,353 licensed beds located in Paducah, Madisonville, Louisville, La Grange, Lexington, Richmond, and Corbin in the commonwealth of Kentucky and in New Albany, Indiana. It also manages the 285-bed Hardin Memorial Hospital in Elizabethtown, Kentucky (which is expected to become part of Baptist Health in December 2018). In addition, Baptist Health Medical Group (BHMG), a wholly owned subsidiary of Baptist Health, employs over 925 primary care physicians, specialty physicians, and mid-level providers and operates occupational health, physical therapy services, sports medicine, Express Care Clinics, hospice and home care services, and urgent care facilities. Baptist Health Home Care (BHHC) provides home health services in 38 counties in Kentucky, six in southern Indiana, and six in southern Illinois.



#### Service Area

Madison County was chosen as the service area because 70% to 80% of its patients live in the county. Last year, 77% of patients lived in Madison County, and assuming patients with out-of-state addresses are Eastern Kentucky University students, the proportion of patients from Madison County is actually closer to 80%.

Baptist Health Richmond CHNA Service Area

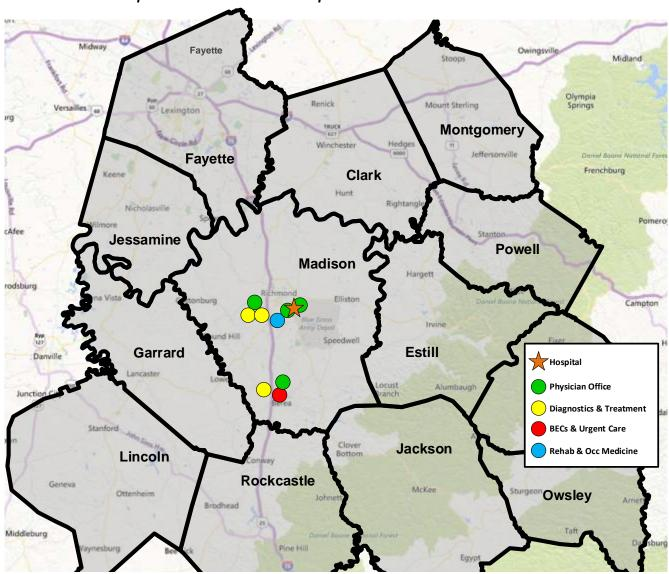




Total Discharges Patient Origin By County							
County Discharges % of							
Madison County	2,032	77.3%					
Estill County	287	10.9%					
Jackson County	144	5.5%					
Rockcastle County	99	3.8%					
Garrard County	68	2.6%					
Total CHNA Service Area	2,630	100.0%					

Source: KHA InfoSuite, 10/1/2016 - 9/30/2017 discharges excluding normal newborns

#### Baptist Health Locations in Baptist Health Richmond Service Area





#### Mission, Vision, and Values

All Baptist Health Richmond employees are expected to help fulfill the mission, vision and value statements adopted by the system.

#### Mission

Baptist Health demonstrates the love of Christ by providing and coordinating care and improving health in our communities.

#### Vision

Baptist Health will lead in clinical excellence, compassionate care, and growth to meet the needs of our patients.

#### Faith-based Values

Integrity, Respect, Compassion, Excellence, Collaboration and Joy.

#### **Purpose**

The Patient Protection and Affordable Care Act enacted March 23, 2010, added new requirements that hospital organizations must satisfy in order to be described in section 501(c)(3). Two of these requirements for hospitals are to assess the health needs of its communities and adopt implementation strategies to address identified needs.

This Community Health Needs Assessment is performed for a variety of reasons, including:

- To help meet the hospital's mission to demonstrate the love of Christ by providing and coordinating care and improving health in our communities.
- To comply with the Patient Protection and Affordable Care Act of 2010 and maintain the hospital's tax-exempt status.
- To establish community health needs for the hospital's service area to help prioritize resource allocation.
- To gather data that can be used in other efforts to obtain grants and qualify for awards and certifications.
- To determine available resources in the hospital's service area and how the hospital can coordinate activities with other agencies.
- To involve appropriate individuals and groups in the process to ensure needs are identified, efforts are not duplicated, and the correct agencies to handle specific issues are identified in the strategic implementation plan.
- To create a sustainable process for conducting a Community Health Needs Assessment that can be replicated and continued for future assessments.



# **Executive Summary**

The Patient Protection and Affordable Care Act of 2010 included a provision that requires every taxexempt, non-governmental hospital to:

- Conduct a Community Health Needs Assessment (CHNA) at least every three years
- Adopt a Strategic Implementation Plan (SIP) that identifies how the needs identified in the assessment will be met and by whom
- Report to the Internal Revenue Service via its 990 tax form how it is meeting its implementation plan

The CHNA must show how broad input from the community served by the hospital was collected and must be made widely available to the public.

This report details the process used to gather, disseminate, and prioritize the information used in the assessment. Baptist Health Richmond worked closely with numerous institutions, agencies, and individuals representing public health, other hospitals, and community members.

#### **Framework**

A wide variety of community resources were consulted during this process. It began with meetings between Baptist Health hospitals. During these meetings, updates to the 2015 CHNA were discussed.

Baptist Health Richmond determined its service area for the project using the most recent patient origin data (FY 2017), including over 77% of its discharges in the ZIP codes chosen. Further information about this area is found in the section headed *Service Area*, on page seven.

There is one health department responsible for the county Baptist Health Richmond serves: The Madison County Health Department developed a community health plan, effective years 2016 through 2019. Its plan identifies three strategic initiatives to address during its three-year cycle: 1) Mental Health 2) Substance Abuse 3) Health Lifestyles (obesity, physical activity, diabetes).

Baptist Health Richmond also solicited public opinion on community health needs using a survey distributed via social media, the Baptist Health Richmond website and in paper form. Survey responses, coupled with the information from the health department, were considered as primary data.

Secondary data, from demographics and socioeconomic sources, Kentucky vital statistics, disease prevalence, and health indicators and statistics were collected. National, state, and local sources were used. This data will be shared in the next section.



Finally, the Community Health Needs Assessment Committee met to consider all the information. They discussed the data presented and created a revised list of the health issues that were identified in both primary and secondary data sources. After robust interaction, the committee prioritized the list and discussed various ways the hospital could help to meet these needs. This report was written and sent to all committee members for additional comments and suggestions. After these were incorporated, the CHNA was approved by hospital and system boards for approval.

# **Profile of the Community**

#### **Demographics and Socioeconomics**

Baptist Health Richmond serves Madison County. The following table shows the demographics and socioeconomic characteristics of Baptist Health Richmond's CHNA service area for the most recent period available.

> Demographics Expert 2.7 2017 Demographic Snapshot Area: BH Richmond CHNA PSA Service Area 12-13-17 Level of Geography: ZIP Code

DEMOGRAPHIC CHARACTERISTICS						
	Selected Area	USA		2017	2022	% Change
2010 Total Population	83,777	308,745,538	Total Male Population	43,717	45,688	4.5%
2017 Total Population	90,128	325,139,271	Total Female Population	46,411	48,508	4.5%
2022 Total Population	94,196	337,393,057	Females, Child Bearing Age (15-44)	20,537	20,923	1.9%
% Change 2017 - 2022	4.5%	3.8%				
Average Household Income	\$61,119	\$80,853				

POPULATION DIS	TRIBUTION					HOUSEHOLD INCOME DISTRIBUTION	N .		
		Age	Distribution				Inc	ome Distributio	on
					USA 2017				USA
Age Group	2017	% of Total	2022	% of Total	% of Total	2017 Household Income	HH Count	% of Total	% of Total
0-14	15,648	17.4%	15,746	16.7%	18.8%	<\$15K	6,049	17.3%	11.8%
15-17	3,352	3.7%	3,536	3.8%	3.9%	\$15-25K	4,639	13.3%	10.1%
18-24	14,646	16.3%	13,564	14.4%	9.8%	\$25-50K	8,148	23.3%	22.9%
25-34	11,301	12.5%	13,015	13.8%	13.4%	\$50-75K	6,168	17.7%	17.4%
35-54	22,259	24.7%	22,335	23.7%	25.7%	\$75-100K	3,754	10.8%	12.1%
55-64	10,418	11.6%	11,064	11.7%	12.9%	Over \$100K	6,145	17.6%	25.7%
65+	12,504	13.9%	14,936	15.9%	15.5%				
Total	90,128	100.0%	94,196	100.0%	100.0%	Total	34,903	100.0%	100.0%

EDUCATION LEVEL				RACE/ETHNICITY			
	Education	on Level Distri	bution		Race/E	thnicity Distrib	ution
			USA				USA
2017 Adult Education Level	Pop Age 25+	% of Total	% of Total	Race/Ethnicity	2017 Pop	% of Total	% of Total
Less than High School	3,577	6.3%	5.8%	White Non-Hispanic	80,760	89.6%	60.8%
Some High School	3,948	7.0%	7.7%	Black Non-Hispanic	4,069	4.5%	12.4%
High School Degree	16,957	30.0%	27.8%	Hispanic	2,218	2.5%	18.0%
Some College/Assoc. Degree	15,603	27.6%	29.1%	Asian & Pacific Is. Non-Hispanic	1,099	1.2%	5.7%
Bachelor's Degree or Greater	16,397	29.0%	29.6%	All Others	1,982	2.2%	3.2%
Total	56,482	100.0%	100.0%	Total	90,128	100.0%	100.0%

<sup>© 2017</sup> The Claritas Company, © 2018 Truven Health Analytics LLC PSA Service Area Define: Madison County



There are approximately 73,398 persons in the adult population (16+) with a labor force of 45,697. Residents are less wealthy and much more racially and ethnically homogenous than the U.S. as a whole.

#### Labor Force Characteristics Area: BH Richmond CHNA PSA Service Area 12-13-17 2017 ZIP Code Report Ranked on 2017 Total Population 16+ (Desc)

			7 Total ation 16+		l Labor orce		in Civilian Force		oloyed in ed Forces	Unemp	oyed in Force	Female Labor I	
	ZIP Code ZIP City Name	Count	%Down		%Across	Count	%Across	Count	%Across	Count	%Across		%Across
	40475 Richmond	49,490	67.4%	31,081	62.8%	28,259	57.1%	58	0.1%	2,764	5.6%	15,655	61.0%
	40403 Berea	21,071	28.7%	12,863	61.0%	11,807	56.0%	19	0.1%	1,037	4.9%	6,400	57.9%
	40385 Waco	2,518	3.4%	1,545	61.4%	1,407	55.9%	5	0.2%	133	5.3%	760	59.9%
	40404 Berea	319	0.4%	208	65.2%	197	61.8%	0	0.0%	11	3.4%	90	63.4%
Tota		73,398	100.0%	45,697	62.3%	41,670	56.8%	82	0.1%	3,945	5.4%	22,905	60.0%

Demographics Expert 2.7
DEMO0103.SQP
© 2017 The Claritas Company, © Copyright IBM Corporation 2018

#### Households by Socioeconomic Characteristics Area: BH Richmond CHNA PSA Service Area 12-13-17 2017 ZIP Code Report Ranked on 2017 Households (Desc)

	ZIP Code	ZIP City Name	2017 Total Households Count	%Down	2017 Median HH Income	Median Age of Total Population	Median Home Value
	40475	Richmond	23,690	67.9%	\$44,645	33.8	\$167,570
	40403	Berea	9,950	28.5%	\$45,048	37.5	\$132,793
	40385	Waco	1,186	3.4%	\$48,390	43.3	\$121,745
	40404	Berea	77	0.2%	\$47,500	21.5	\$162,500
Total			34,903	100.0%	\$44,893	35.2	\$154,468

Demographics Expert 2.7 DEMO0021.SQP

© 2017 The Claritas Company, © Copyright IBM Corporation 2018



### **Mortality**

The following table shows mortality rates by several leading causes of death in each county: These rates are age-adjusted and signify the number of persons who expired per 100,000 population.

Age Adjusted Death Rates	Madison	KY	USA
Total	827.5	917.2	730.6
Coronary Heart Disease	188.1	202.5	168.3
Cancer	196.3	197.9	161.0
COPD & Pneumonia	72.6	82.4	55.1
Accidents	35.6	28.4	23.3
Stroke	31.3	41.8	36.9
Diabetes	13.4	26.0	21.1
Suicide	14.6	16.3	13.0
Homicide	4.0	4.6	4.6
Motor Vehicle Accidents	16.7	18.2	11.9
All Other Causes	254.9	299.1	235.4

Source: wonder.cdc.gov CDC Compressed Mortality for 2012-2016

#### **Cancer Incidence Rates**

Cancer Incidence rates are from the Kentucky Cancer Registry and cover a five-year span.

Age Adjusted Cancer Incidence	Madison	KY
All Cancers	512.4	509.9
Prostate	*	108.8
Lung	115.4	112.8
Breast	135.1	125.0
Female Genitalia	12.3	10.4
Skin	27.6	25.7
Pancreas	11	13.3
All Other Cancers	211.0	113.9

Source:www.statecancerprofiles.cancer.gov , July 2018

2011-2015

st Per CDC, There is no output if the data is unavailable or statistically unreliable



#### **Health Statistics and Rankings**

Baptist Health Richmond collected health statistics and outcome measures from a wide variety of sources. The most recent data came from the Robert Wood Johnson County Health rankings, which were published in 2017. The table shows health outcomes, health behaviors, clinical care availability, socioeconomic factors, and physical environment risks for each county in Baptist Health Richmond's service area. The rankings are based on the 120 counties in Kentucky. Madison County is ranked 27 out of 120 Kentucky counties in health outcomes. The numbers in green are significantly below the Kentucky rates while the numbers shown in red are significantly higher.

	Kentucky	Madison
Health Outcom		27
Length of Life		24
Premature dea		7,856
Quality of Life		43
Poor or fair health	21%	20%
Poor physical health days	4.7	4.6
Poor mental health days	4.4	4.2
Low birthweight	9%	9%
Health Factors	39	19
Health Behaviors		40
Adult smoking	26%	23%
Adult obesity	33%	32%
Food environment index	7.1	7.1
Physical inactivity	28%	28%
Access to exercise opportunities	70%	72%
Excessive drinking	16%	16%
Alcohol-impaired driving deaths	28%	23%
Sexually transmitted infections	401.9	407.8
Teen births	44.2	26.9
Clinical Care		11
Uninsured	9.9%	9.1%
Primary care physicians	1495:1	1532:1
Dentists	1617:1	2311:1
Mental health providers	564:1	1009:1
Preventable hospital stays	77.02	55.26
Diabetic screening	86%	90%
Mammography screening	59%	58%
Social & Economic Factors		8
High school graduation	89%	93%
Some college	59%	68%
Unemployment	5.4%	4.4%
Children in poverty	25%	20%
Children in single-parent households	35%	30%
Violent crime	215	168
Injury deaths	85	74
Physical Environment		91
Air pollution - particulate matter	10	9.8
Drinking water violations	0%	Yes
Severe housing problems	14%	16%
Driving alone to work	82%	79%
Long commute - driving alone	29%	31%

Source: Robert Wood Johnson, CountyHealthRankings.org 2015 County Rankings Data pulled: 12/14/17



#### **Primary Data**

The Madison County Health Department is responsible for the counties Baptist Health Richmond serves. They developed a community improvement plan effective years 2016 through 2019. Its plan identifies three strategic initiatives to address during their three-year cycle: 1) Mental health, 2) Substance abuse, and 3) Healthy lifestyles.

The committee evaluated the Madison County Health Department's community improvement plan and those initiatives were considered throughout the process of determining the goals for the Baptist Health Richmond Community Health Needs Assessment.

Baptist Health Richmond also solicited public opinion on community health needs using a survey distributed via social media, the Baptist Health Richmond website and in paper form. Survey responses, coupled with the information from the respective health departments, were considered as primary data.

#### **Community Healthcare Resources**

There are many healthcare resources in Baptist Health Richmond's service area. The Baptist Health Planning Department catalogued the various types and locations of these resources.

#### Hospitals

There are two hospitals in the service area. The following table lists the hospitals in the service area.

Hospital	Туре	Licensed Beds	Location
Baptist Health Richmond	ACUTE	105	Richmond
Saint Joseph Berea	CAH	25	Berea

Source: Kentucky Office of the Inspector General, Hospital Directory, as of 12/20/17



#### Other Licensed Facilities

According to the Kentucky Office of the Inspector General, there are a number of other licensed healthcare facilities in Baptist Health Richmond's service area. There are too many to mention for this report.

#### **Health Departments**

As stated earlier in this document, the Madison County Health Department serves the Baptist Health Richmond service area.

#### **Physicians**

Baptist Health is conducting a primary care strategic plan in 2018, including a physician manpower study that counts the number of physicians in its service area as defined by Stark II regulations, which is slightly different from the CHNA service area. Using physician-to-population ratios and inventories of physicians in the area, shortages are determined. This plan guides Baptist Health Corbin to recruit and/or employ primary care to the area.

#### **Committee Discussion**

During the Community Health Needs Assessment Committee meeting, members expressed their thoughts about several health concerns in the area and where Baptist Health Richmond should concentrate its resources over the next three years. The committee included senior hospital leadership and specific department directors.

After studying the primary and secondary data, the committee discussed the issues. First and foremost, the team unanimously agreed that the opioid crisis is the top-of-mind community health issue. The committee agreed that this health issue is creating additional stress on agencies throughout the community, including the hospital. The committee members briefly discussed the services Baptist Health Richmond already provides that are detailed in the annual Community Benefit Report (see Appendix D for the FY 2017 Baptist Health Richmond report).



#### **Prioritized Health Issues**

The committee identified a number of community health issues. Using a voting methodology, the team then identified the top three the hospital will focus on over the next three years. They are:

- Behavioral Health
- Substance Abuse
- Obesity and Healthy Lifestyles

Baptist Health Richmond has made behavioral health a priority as community need continues to increase. The committee ranked expanding access to these services as the most important community health initiative.

Opioid abuse has become an epidemic across the country. The committee ranked it as their second priority in terms of public health issues. Locally, we are seeing a similar surge of opioid usage admissions and emergency room visits. Similar to obesity, opioid abuse has an impact on overall health and can lead to other co-morbidities. In addition, the service area is seeing a greater presence of drug-addicted newborns that must be sent to neonatal intensive care units to treat withdrawal symptoms.

Obesity has a significant impact on other health issues such as cardiovascular disease, diabetes, pulmonary disease and joint deterioration. Through the combined efforts of medical professionals, schools, churches, and government agencies, we will be successful in educating and engaging individuals in caring for themselves. Kentucky has some of the highest rates in the nation for preventable health conditions and for behaviors that have been identified as unhealthy.



# **Strategic Implementation Plan**

Baptist Health Richmond will develop its implementation strategy over the next several months. This document will be published and made available in the same manner as this Community Health Needs Assessment within four and a half months after the end of the hospital's fiscal year.

# **Baptist Health Richmond Strategic Implementation Plan FY2019-FY2021**

Identified Health Needs	Goals	Action Item(s)										
Behavioral Health	Expand access to and reduce	Primary Care Integration										
	stigma for behavioral health services.	- Integrate primary care with hospital-based programs										
			- Develop new methods of increasing access awareness for the average consumer									
		NAMI Chapter in Richmond										
		- Develop collaborative partnership with NAMI Chapter of Madison County										
		Suicide Prevention										
		- Hold workshops										
		- Advocate "findhelpnowky.org" - a website										
												dedicated to helping patients find services
		Behavioral Health / Substance Abuse Summit										
		- Partner with St. Joesph Berea & EKU										
		Further develop relationship with EKU										
		- Summer handoffs										
		Assess feasibility of a mental health service provider housed within the Emergency Department										



Identified Health Needs	Goals	Action Item(s)
		Explore implementation of a geriatric psych program
Substance Abuse	Expand access to and reduce stigma for substance abuse services.  Develop community stakeholder collaborative(s).	Angel Initiatives Program
		- Continue partnership with KSP & Liberty Place
		Implement HepC & Vivitrol Specialty Clinic
		Explore Grant Opportunities
		Suicide Prevention
		Expand Intensive Outpatient Program (IOP)
		County Jail - Develop in-house recovery
Obesity & Healthy	Increase awareness and	Increase Cardiovascular Disease Awareness
Lifestyles	education on obesity & healthy lifestyle related issues.	- Community education events
		- Community CPR classes
		Develop screening tool to identify community members in need of resource assistance
		- Create action plan to address resource needs
		- Explore innovative methods of promoting healthy lifestyles
		Increase Obesity Awareness
		- Community education events
		Partnerships with local schools and universities

The committee reviewed the 2015-2017 Strategic Implementation Plan. It found the majority of goals and activities had been achieved. Those that are in areas covered by this plan will be continued and monitored.

### **Communications Plan**

The IRS guidelines for a Community Health Needs Assessment call for making the results of the process widely available. To meet this requirement, Baptist Health Richmond will publish this document on its website and make hard copies available to the public upon request. These results will be incorporated into Baptist Healthcare System's annual IRS tax form 990 submission.



# **Conclusions**

Baptist Health Richmond will continue to use this Community Health Needs Assessment and Strategic Implementation Plan to allocate resources to improve the health of its service area. This is in keeping with its mission and is in its best interest, because improving population health will reduce healthcare costs.



# **Appendix A – Data Sources**

#### **Health Departments**

Madison County Health Department <a href="http://madisoncountyhealthdept.org/">http://madisoncountyhealthdept.org/</a>

Kentucky Department of Public Health <a href="http://chfs.ky.gov/dph/">http://chfs.ky.gov/dph/</a>

#### **National Sources**

Robert Wood Johnson Foundation County Health Ranking and Roadmap <a href="http://www.countyhealthrankings.org">http://www.countyhealthrankings.org</a>

Centers for Disease Control and Prevention <a href="http://www.cdc.gov/">http://www.cdc.gov/</a>

Rural Assistance Center http://www.raconline.org/states/kentucky.php

U.S. Department of Health and Human Services – *Healthy People 2020* http://healthypeople.gov/2020/

U.S. Department of Health and Human Services – Community Health Status Indicators <a href="http://www.communityhealth.hhs.gov/homepage.aspx">http://www.communityhealth.hhs.gov/homepage.aspx</a>



#### **State Sources**

CEDIK – Community & Economic Development Initiative of Kentucky <a href="http://www2.ca.uky.edu/CEDIK/CountyDataProfiles">http://www2.ca.uky.edu/CEDIK/CountyDataProfiles</a>

Foundation for a Healthy Kentucky's Kentucky Health Facts http://www.kentuckyhealthfacts.org/

Kentucky Department of Public Health's Center for Performance Management <a href="http://chfs.ky.gov/dph/CenterforPerformanceManagement.htm">http://chfs.ky.gov/dph/CenterforPerformanceManagement.htm</a>

Kentucky Public Health Association <a href="http://www.kpha-ky.org/">http://www.kpha-ky.org/</a>

Kentucky Hospital Association <a href="http://www.kyha.com/">http://www.kyha.com/</a>

Kentucky Office of the Inspector General <a href="http://chfs.ky.gov/os/oig/">http://chfs.ky.gov/os/oig/</a>

Kentucky State Data Center <a href="http://ksdc.louisville.edu/">http://ksdc.louisville.edu/</a>

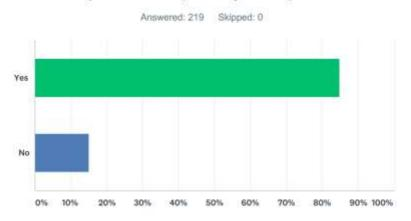
Seven Counties Services, Inc. <a href="http://www.sevencounties.org/">http://www.sevencounties.org/</a>



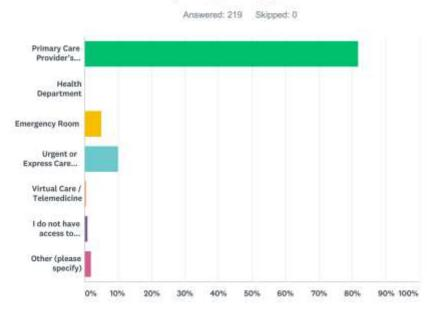
# **Appendix B – 2018 Baptist Health Richmond Public Survey Instrument**

# Baptist Health Richmond Community Health Needs Assessment Survey 2018

### Q1 Do you have a primary care provider?

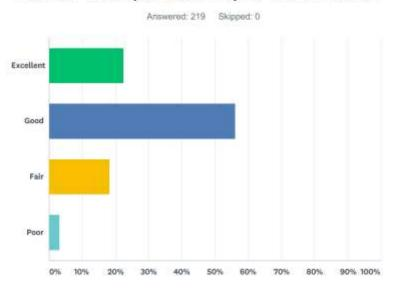


# Q2 Where do you typically get medical care?



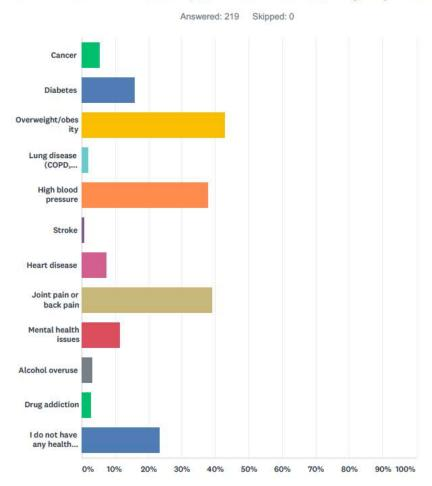


# Q3 How would you describe your overall health?

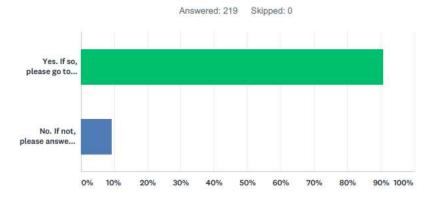




# Q4 Please select the top three health challenges you face:

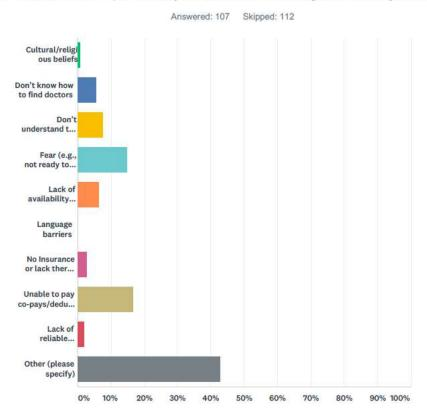


## Q5 Are you getting the medical care you need?

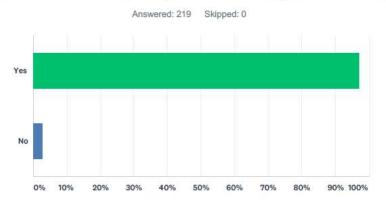




# Q6 What issues prevent you from accessing the care you need?

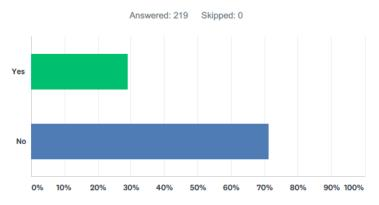


# Q7 Do you have access to healthy food, including fruits and vegetables?

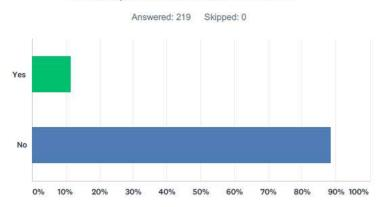




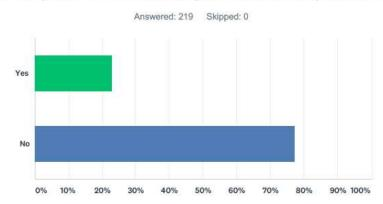
# Q8 Do you or anyone in your household currently smoke?



# Q9 Within the past three years, have you or a family member suffered from opioid substance abuse?

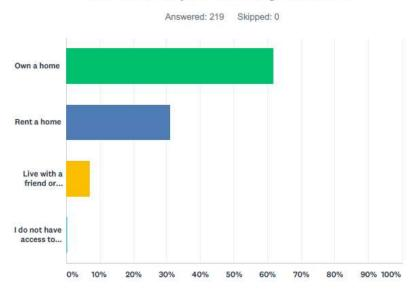


# Q10 Do you see safe housing as an issue in your area?

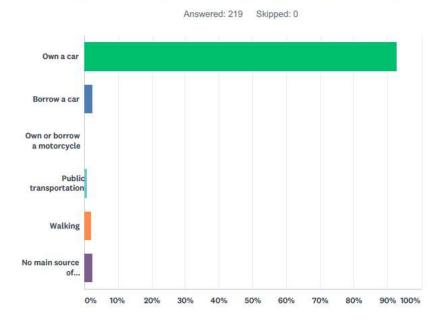




# Q11 What is your housing situation?

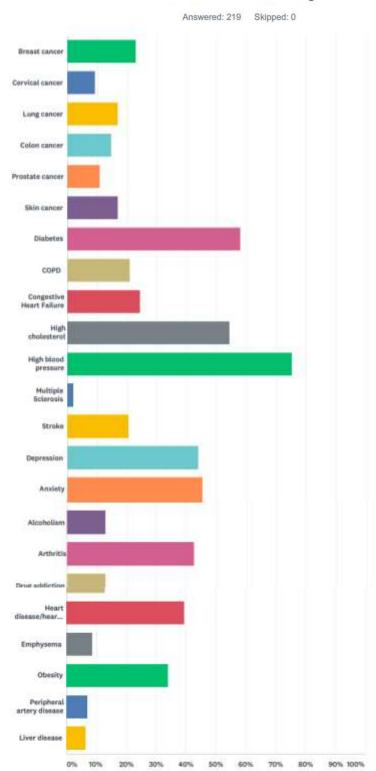


# Q12 What is your main source of transportation?



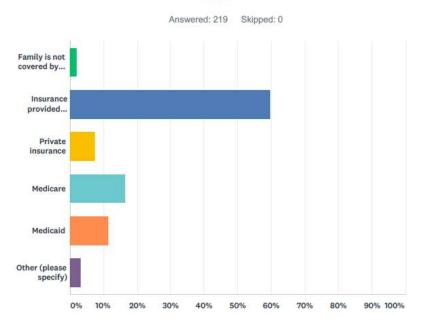


# Q13 Have you or a member of your immediate family member (spouse, parent, grandparent, child, brother, or sister) been diagnosed with or have had the following:



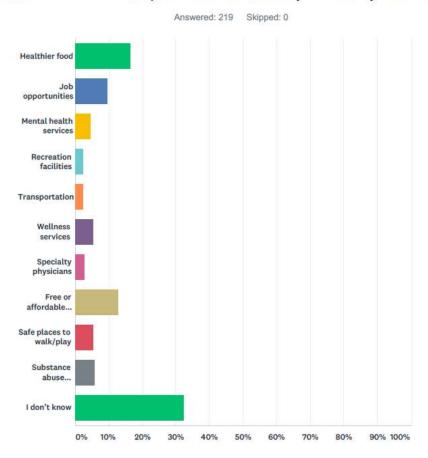


# Q14 Are members of your household covered by insurance? If yes, which one?



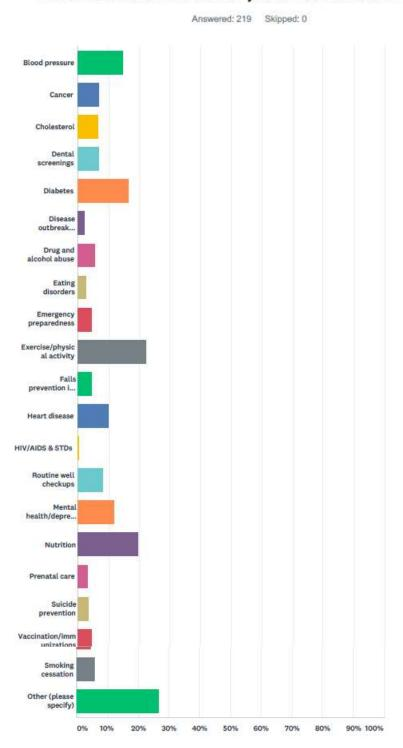


# Q15 What is needed to improve the health of your family and neighbors?



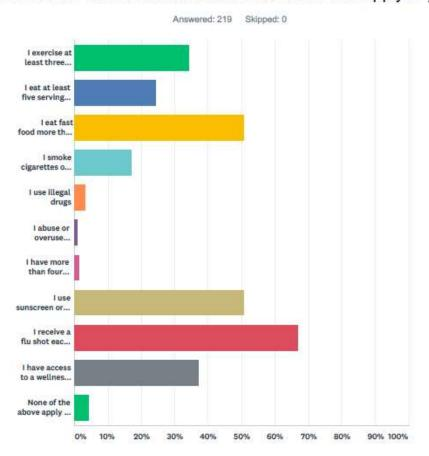


# Q16 What health issues do you need education about?



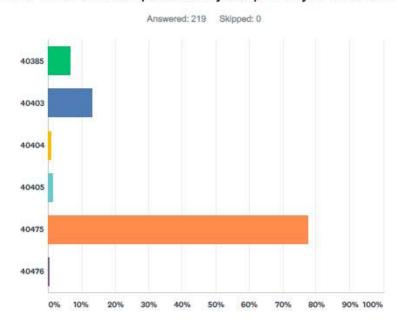


# Q17 Please choose all the statements below that apply to you:

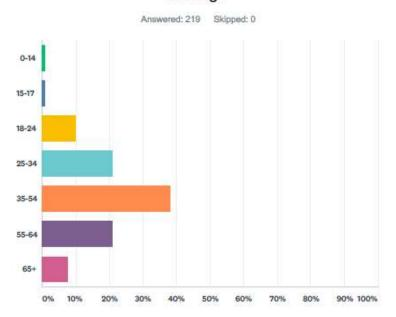




# Q18 What is the zip code of your primary residence?

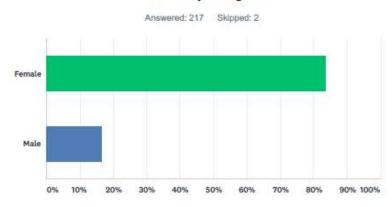


# Q19 Age

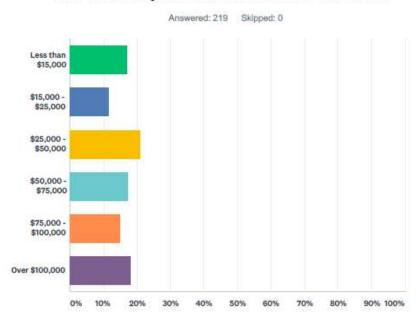




# Q20 What is your gender?

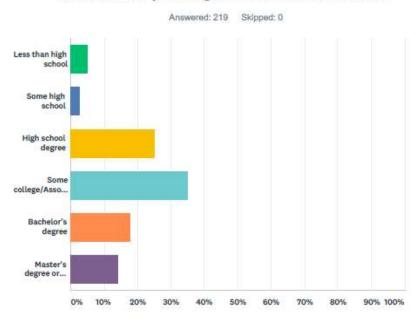


# Q21 What is your annual household income?

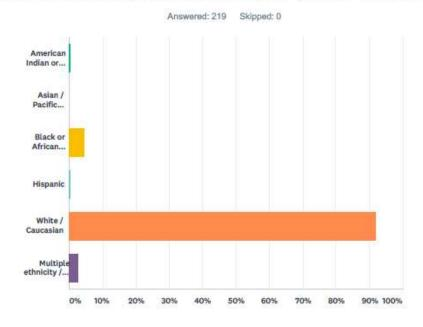




# Q22 What is your highest level of education?



# Q23 Which race/ethnicity best describes you? (Please choose only one.)





# Appendix C – 2015 – 2018 SIP Results

# **Baptist Health Richmond Strategic Implementation Plan 2015-2018**

Identified Health Needs	Goals	RESULTS
. , , ,	Ensure residents have access to outpatient nutritional counseling and disease management programs for diabetes and related health issues stemming from the prevalence of obesity and unhealthy lifestyles	> Work Site Wellness, DPP program, completed for '1' business in Madison Co 8-12-15 thru 9-12-16 Addition of one employee worksite wellness 10-27-17 thru 7-15-18  > Diabetes Prevention Program employee wellness ending one program; Dec 2015 "one class completed" On going offering for enrollment of DPP "class zero"  Plan was established to participate in a minimum of 1 community outreach event with an expert speaker per month through partnership with exisiting community events and  Hosted a series of community acitivies and events with local partners including: Richmond Young Professionals Richmond Chamber of Commerce C.A.R.E Series Madison County Health Department EKU Madison County Extension Services AARP American Heart Association Youth Leadership Madison County



Identified Health Needs	Goals	RESULTS
Preventive Health	Ensure residents have access to a primary care provider	<ul> <li>&gt; 5 primary care physicians were recruited</li> <li>&gt;10 education programs we hosted annually.</li> <li>15 articles in the newspaper in addition to social media and blog posts</li> </ul>
	-	Program was established in June 2015 and a mass media advertising campaign was launched in September 2015 and January 2018.
Behavioral Health	Ensure residents have access to mental health counseling	> Program established and ongoing since May 2015. Currently, behavioral health staff complete acute assessments 24/7 in the hospital.
	Ensure residents have access to substance abuse counseling and related services	<ul> <li>Hotline established (1-800-395-4435); currently receiving approx.</li> <li>200 calls/month</li> <li>IOP started providing services in early summer 2016</li> </ul>
		> In progress, some telemedicine services are being provided on an outpatient basis, however, we have not started that service for inpatient consults. This is primarily because of a Medicare regulations that may be reversed in the near future.



# **Appendix D – 2017 Baptist Health Richmond Community Benefit Report Summary**

Baptist Health Richmond Community Benefit Report Fiscal Year 2017 Highlights				
Unreimbursed cost of charity care	1,122,412			
Unreimbursed cost of Medicaid	(1,716,568)			
Subsidized health services	1,397,640			
Health improvements and other contributions	196,815			
<b>Total Community Benefit</b>	1,000,299			
Unreimbursed cost of Medicare	3,251,987			
Unreimbursed cost of uncollectibles	439,772			
Total	4,692,058			

Baptist Health Richmond provided over \$4.7 million in community benefits during fiscal year 2017.