2022 - 2024

LA GRANGE



2022-2024 Baptist Health La Grange Community Health Needs Assessment



Contents

Community Health Needs Assessment Committee	3
Introduction	4
Organization Description	4
Service Area	5
Mission, Vision, and Values	6
Purpose	7
Executive Summary	8
Framework	8
Profile of the Community	10
Demographics and Socioeconomics	10
Mortality	13
Cancer Incidence Rates	14
Health Statistics and Rankings	14
Primary Data	16
Community Healthcare Resources	16
Committee Discussion	18
Prioritized Health Issues	19
Communications Plan	19
Conclusions	20
Strategic Implementation Plan	20
Obesity	20
Cancer	21
Maternal and Child Health	23
Mental and Behavioral Health	25
Appendix A – Data Sources	28
Health Departments	28
National Sources	28
State Sources	29
Appendix B – 2018 Baptist Health La Grange Public Survey Instrument	30
Appendix C – 2018 - 2021 SIP Results	
Appendix D – Baptist Health LaGrange CHNA Survey Results 2018 vs 2021	38



Community Health Needs Assessment Committee

<u>Name</u>	Title
Clint Kaho	President, Baptist Health La Grange
Matt McDanald, MD	Chief Medical Officer, La Grange
Nathan Wilson	Chief Nursing Officer, La Grange
Sandra Keith	Director, Quality
Andrea Dewey	Manager, Engagement & Strategic Initiatives
Natalie Grise	Marketing Coordinator
Darla Meredith	Director, Innovative Learning & Development
Susan Arnold	Director of Pastoral Care
Julie Garrison	Regional Marketing/PR Manager
Chris Sizemore	Director, Pastoral Care
Tim Marcum	AVP, Planning
Jessica Williams	Director, Planning



Introduction

This Community Health Needs Assessment provides the foundation for Baptist Health La Grange and other local organizations to strategically plan services and improve the health of the community we serve. This document builds on Baptist Health La Grange's second Community Health Needs Assessment, published in August 2018.

Organization Description

Baptist Health La Grange

Baptist Health La Grange is a wholly owned subsidiary of Baptist Health. Baptist Health La Grange became part of the Baptist Health system in 1992. Baptist Health La Grange can serve all of the primary healthcare needs of its service area. Ninety beds are licensed as acute care and 30 beds are licensed as skilled nursing beds. Baptist Health La Grange has a 24-hour emergency department, inpatient and outpatient surgery, laboratory, pharmacy, imaging capabilities, including a fixed MRI, a sleep disorders lab, physical, speech, and occupational therapy. There are medical office buildings on campus attached to the hospital. Baptist La Grange has a 12,500 square foot facility in Crestwood. Baptist Crestwood has CT, digital mammography, radiology, bone density screening, physical therapy, and medical office space. It is located approximately nine miles away on Highway 329.

Baptist Health

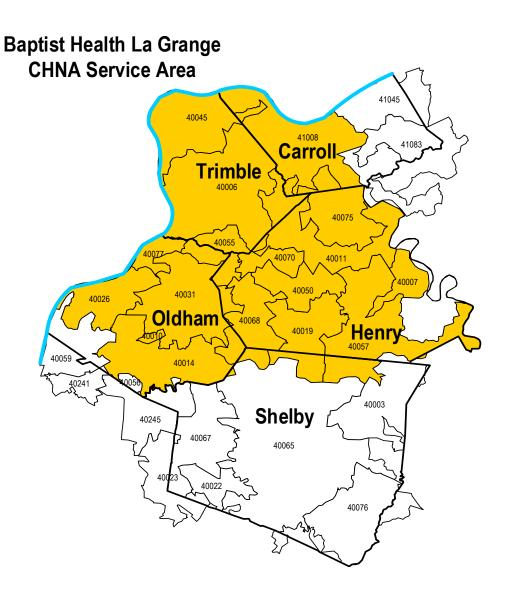
Baptist Health La Grange is part of Baptist Health, a not-for-profit, 501(c)(3) healthcare corporation that owns and operates nine hospitals with 2,770 licensed beds located in Paducah, Madisonville, Louisville, La Grange, Lexington, Richmond, Corbin, and Hardin in the commonwealth of Kentucky and in New Albany, Indiana. In addition, Baptist Health Medical Group (BHMG), a wholly owned subsidiary of Baptist Health, employs over 1,556 primary care physicians, specialty physicians, and mid-level providers and operates occupational health, physical therapy services, sports medicine, Express Care Clinics, hospice and home care services, and urgent care facilities. Baptist Health Home Care (BHHC) provides home health services in 40 counties in Kentucky, six in southern Indiana, and six in southern Illinois.



Service Area

Baptist Health La Grange defines its service area for this Community Health Needs Assessment by looking at where the majority of its inpatients reside. During FY 2020, over eighty-three percent (83.1%) of Baptist Health La Grange's inpatients came from Oldham, Henry, Carroll, and Trimble counties (see ZIP code map).

Baptist Health La Grange CHNA Service Area



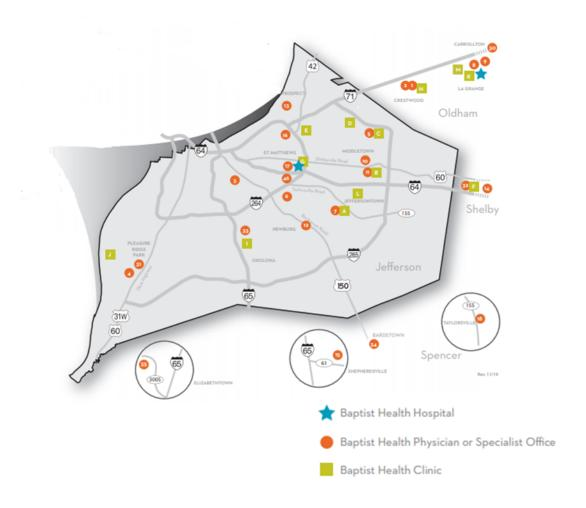


Total Discharges Patient Origin By County								
County	Discharges % o							
Oldham County	681	37.03%						
Henry County	483	26.26%						
Carroll County	195	10.60%						
Trimble County	170	9.24%						
Total CHNA Servic	1,529	83.14%						
* Other Areas	310	16.86%						
Total Baptist Heal	1,839	100.00%						

^{*}Other includes 32 other counties

Source: Qlik Data Exports discharges excluding normal newborns

Baptist Health Locations in Baptist Health La Grange Service Area





Mission, Vision, and Values

All Baptist Health La Grange employees are expected to help fulfill the mission, vision, and value statements adopted by the system.

Mission

Baptist Health demonstrates the love of Christ by providing and coordinating care and improving health in our communities.

Vision

Baptist Health will lead in clinical excellence, compassionate care, and growth to meet the needs of our patients.

Faith-based Values

Integrity, Respect, Compassion, Excellence, Collaboration and Joy.

Purpose

The Patient Protection and Affordable Care Act enacted March 23, 2010, added new requirements that hospital organizations must satisfy in order to be described in section 501(c)(3). Two of these requirements for hospitals are to assess the health needs of their communities and adopt implementation strategies to address identified needs.

This Community Health Needs Assessment is performed for a variety of reasons, including:

- To help meet the hospital's mission to demonstrate the love of Christ by providing and coordinating care and improving health in our communities.
- To comply with the Patient Protection and Affordable Care Act of 2010 and maintain the hospital's tax-exempt status.
- To establish community health needs for the hospital's service area to help prioritize resource allocation.
- To gather data that can be used in other efforts to obtain grants and qualify for awards and certifications.
- To determine available resources in the hospital's service area and how the hospital can coordinate activities with other agencies.
- To involve appropriate individuals and groups in the process to ensure needs are identified, efforts are not duplicated, and the correct agencies to handle specific issues are identified in the strategic implementation plan.
- To create a sustainable process for conducting a Community Health Needs Assessment that can be replicated and continued for future assessments.



Executive Summary

The Patient Protection and Affordable Care Act of 2010 included a provision that requires every taxexempt, non-governmental hospital to:

- Conduct a Community Health Needs Assessment (CHNA) at least every three years
- Adopt a Strategic Implementation Plan (SIP) that identifies how the needs identified in the assessment will be met and by whom
- Report to the Internal Revenue Service via its 990 tax form how it is meeting its implementation plan

The CHNA must show how broad input from the community served by the hospital was collected and must be made widely available to the public.

This report details the process used to gather, disseminate, and prioritize the information used in the assessment. Baptist Health La Grange worked closely with numerous institutions, agencies, and individuals representing public health, other hospitals, and community members.

Framework

Baptist Health La Grange determined its service area for the project using the most recent patient origin data (FY 2020), including over 83% of its discharges in the ZIP codes chosen. Further information about this area is found in the section headed *Service Area*, on page four.

A wide variety of community resources were consulted during this process. It began with meetings between the Baptist Health hospitals. During these meetings, updates to the 2018 CHNA were discussed. Baptist Health La Grange reached out to government and nonprofit leaders in the community to solicit feedback regarding the most pressing community needs. Baptist Health La Grange also solicited public opinion on community health needs using a survey distributed via social media, the Baptist Health La Grange website, and in paper form. Survey responses, coupled with the information from the respective community leaders and health departments, were considered as primary data.

There are three health departments responsible for the counties Baptist Health La Grange serves: the Oldham County Public Health Department (OCHD); the North Central District Health Department (NCDHD), which serves both Henry and Trimble counties, and the Three Rivers District Health Department (TRDHD), which serves Carroll County. Oldham County Health Department is currently operating under the Coalition for a Health Oldham County Community Health Needs Assessment and Community Health Improvement plan for 2019 – 2022.



Secondary data, from demographics and socioeconomic sources, Kentucky vital statistics, disease prevalence, and health indicators and statistics were collected. National, state, and local sources were used. This data will be shared in the next section.

Finally, the Community Health Needs Assessment Committee met to consider all the information. They discussed the data presented as well as primary data from a public survey. The committee reviewed both primary and secondary data as well as compared survey results from 2018 and 2021. to create a revised list of the health issues that were identified in both primary and secondary data sources. After robust interaction, the committee prioritized the list and discussed various ways the hospital could help to meet these needs. This report was written and sent to all committee members for additional comments and suggestions. After these were incorporated, the CHNA was approved by the hospital and system boards.



Profile of the Community

Demographics and Socioeconomics

Baptist Health La Grange serves ZIP codes in Oldham, Henry, Trimble, and Carroll counties in Kentucky (see map on page 4). The following table shows the demographics and socioeconomic characteristics of Baptist Health La Grange's CHNA primary service area for the most recent period available.

2019 Demographic Snapshot Area: BH LaGrange

Level of Geography: Primary Service Area by ZIP Code

DEMOGRAPHIC CHARACTERISTICS						
	Selected					
	Area	USA		2019	2024	% Change
2010 Total Population		308,745,538	Total Male Population	50,178	51,974	3.6%
2019 Total Population	96,557	329,236,175	Total Female Population	46,379	48,001	3.5%
2024 Total Population	99,975	340,950,101	Females, Child Bearing Age (14-44)	17,165	17,623	2.7%
% Change 2019 - 2024	3.5%	3.6%				
Average Household Income	\$81,586	\$89,646				

POPULATION DISTRIBUTION									
	Age Distribution								
					USA 2019				
Age Group	2019	% of Total	2024	% of Total	% of Total				
0-13	16,501	17.1%	15,422	15.4%	18.6%				
14-20	9,516	9.9%	9,793	9.8%	3.9%				
21-24	5,141	5.3%	6,073	6.1%	9.6%				
25-34	10,501	10.9%	11,928	11.9%	13.5%				
35-54	26,958	27.9%	24,949	25.0%	25.3%				
55-64	13,017	13.5%	13,835	13.8%	12.9%				
65+	14,923	15.5%	17,975	18.0%	16.2%				
Total	96,557	100.0%	99,975	100.0%	100.0%				

HOUSEHOLD INCOME DISTRIBUTION							
	Income Distribution						
	•		USA				
2019 Household Income	HH Count	% of Total	% of Total				
<\$15K	3,057	9.2%	11.2%				
\$15-25K	2,344	7.0%	9.6%				
\$25-50K	6,791	20.4%	22.6%				
\$50-75K	5,640	16.9%	17.4%				
\$75-100K	4,244	12.7%	12.4%				
Over \$100K	11,251	33.8%	26.9%				
Total	33,327	100.0%	100.0%				

EDUCATION LEVEL							
	Education Level Distribution						
	Pop Age		USA				
2019 Adult Education Level	25+	% of Total	% of Total				
Less than High School	2,359	3.6%	5.4%				
Some High School	5,043	7.7%	7.3%				
High School Degree	20,713	31.7%	27.3%				
Some College/Assoc. Degree	19,696	30.1%	29.0%				
Bachelor's Degree or Greater	17,588	26.9%	31.0%				
Total	65,399	100.0%	100.0%				

RACEEIRINICITY							
	Race/Ethnicity Distribution						
			USA				
Race/Ethnicity	2019 Pop	% of Total	% of Total				
White Non-Hispanic	86,156	89.2%	60.0%				
Black Non-Hispanic	3,416	3.5%	12.4%				
Hispanic	4,197	4.3%	18.4%				
Asian & Pacific Is. Non-Hispanic	808	0.8%	5.9%				
All Others	1,980	2.1%	3.3%				
Total	96,557	100.0%	100.0%				

DACE/ETUNICITY

Source: Truven Health Analytics

Service Area Defined: Carroll, Henry, Oldham and Trimble Counties in Kentucky



There are 77,279 persons in the adult population (16+) with a labor force of 47,696. Residents are slightly wealthier and much more racially and ethnically homogenous than the U.S. as a whole. Most are employed with lower than state average unemployment.

Labor Force Characteristics Area: BH La Grange Service Area 2019 ZIP Code Report

Ranked on 2019 Total Population 16+ (Desc)

	2019 To	otal	Total	Labor	Employed i	n Civilian	Emplo	yed in	Unemp	loyed in	Fema	iles in
	Populatio	n 16+	For	rce	Labor	Force	Armed	Forces	Labo	r Force	Labo	Force
ZIP Code ZIP City Name	Count	%Down	Count	%Across	Count	%Across	Count	%Across	Count	%Across	Count	%Across
40031 La Grange	21,178	27.4%	11,052	52.2%	10,607	50.1%	87	0.4%	358	1.7%	4,936	58.7%
40014 Crestwood	17,790	23.0%	12,465	70.1%	11,935	67.1%	104	0.6%	426	2.4%	5,736	63.2%
41008 Carrollton	5,656	7.3%	3,334	58.9%	3,012	53.3%	0	0.0%	322	5.7%	1,520	53.1%
40026 Goshen	4,330	5.6%	3,272	75.6%	3,212	74.2%	5	0.1%	55	1.3%	1,530	69.7%
40006 Bedford	4,043	5.2%	2,466	61.0%	2,056	50.9%	0	0.0%	410	10.1%	1,127	55.1%
40019 Eminence	3,321	4.3%	2,014	60.6%	1,870	56.3%	0	0.0%	144	4.3%	997	56.9%
40057 Pleasureville	2,653	3.4%	1,774	66.9%	1,684	63.5%	0	0.0%	90	3.4%	884	66.6%
40056 Pewee Valley	2,608	3.4%	1,816	69.6%	1,733	66.4%	6	0.2%	77	3.0%	895	65.0%
40045 Milton	2,501	3.2%	1,483	59.3%	1,366	54.6%	0	0.0%	117	4.7%	641	52.3%
40011 Campbellsburg	2,105	2.7%	1,251	59.4%	1,155	54.9%	0	0.0%	96	4.6%	621	56.6%
40068 Smithfield	1,928	2.5%	1,208	62.7%	1,148	59.5%	4	0.2%	56	2.9%	566	57.7%
40055 Pendleton	1,584	2.0%	996	62.9%	915	57.8%	0	0.0%	81	5.1%	456	57.9%
40050 New Castle	1,461	1.9%	821	56.2%	772	52.8%	0	0.0%	49	3.4%	375	48.1%
41083 Sanders	1,112	1.4%	650	58.5%	596	53.6%	0	0.0%	54	4.9%	298	55.1%
41045 Ghent	1,077	1.4%	643	59.7%	588	54.6%	0	0.0%	55	5.1%	300	57.1%
40075 Turners Station	1,016	1.3%	606	59.6%	563	55.4%	0	0.0%	43	4.2%	285	57.3%
41098 Worthville	939	1.2%	544	57.9%	494	52.6%	0	0.0%	50	5.3%	255	55.2%
40077 Westport	659	0.9%	443	67.2%	427	64.8%	0	0.0%	16	2.4%	217	64.4%
40010 Buckner	465	0.6%	324	69.7%	317	68.2%	2	0.4%	5	1.1%	131	58.2%
40070 Sulphur	452	0.6%	264	58.4%	249	55.1%	0	0.0%	15	3.3%	115	50.7%
40036 Lockport	238	0.3%	160	67.2%	151	63.4%	0	0.0%	9	3.8%	76	66.7%
40007 Bethlehem	163	0.2%	110	67.5%	103	63.2%	0	0.0%	7	4.3%	56	67.5%
Total	77,279	100.0%	47,696	61.7%	44,953	58.2%	208	0.3%	2,535	3.3%	22,017	

Source: Truven Health Analytics

Service Area Defined: Carroll, Henry, Oldham and Trimble Counties in Kentucky



Oldham County ZIP codes are above average in household income and home value. The remaining counties are all below average socioeconomically for household income and home value. The % down column represents what proportion each ZIP code is of the whole.

Households by Socioeconomic Characteristics Area: Licensed Area 7-6-15 2019 ZIP Code Report Ranked on 2019 Households (Desc)

			2019	Median	
	2019	Total	Median	Age of	Median
	House	holds	HH	Total	Home
ZIP Code ZIP City Name	Count	%Down	Income	Population	Value
40014 Crestwood	7,699	23.1%	\$101,902	40.8	\$290,749
40031 La Grange	7,570	22.7%	\$72,814	38.8	\$236,751
41008 Carrollton	2,714	8.1%	\$47,849	38.0	\$141,667
40006 Bedford	1,915	5.7%	\$48,953	42.4	\$131,300
40026 Goshen	1,879	5.6%	\$114,736	41.1	\$288,986
40019 Eminence	1,649	4.9%	\$49,148	38.4	\$130,190
40057 Pleasureville	1,274	3.8%	\$56,838	42.2	\$140,625
40045 Milton	1,236	3.7%	\$52,198	42.5	\$128,281
40056 Pewee Valley	1,201	3.6%	\$83,422	42.5	\$276,042
40011 Campbellsburg	1,026	3.1%	\$52,072	41.0	\$126,832
40068 Smithfield	884	2.7%	\$68,155	46.2	\$224,219
40050 New Castle	712	2.1%	\$45,789	44.7	\$131,636
40055 Pendleton	704	2.1%	\$65,915	44.0	\$186,275
41083 Sanders	508	1.5%	\$50,200	40.7	\$122,222
41045 Ghent	502	1.5%	\$52,500	39.6	\$130,531
40075 Turners Station	486	1.5%	\$46,875	41.1	\$129,775
41098 Worthville	471	1.4%	\$38,516	41.5	\$100,000
40077 Westport	305	0.9%	\$74,224	44.3	\$254,598
40070 Sulphur	204	0.6%	\$62,308	44.3	\$173,026
40010 Buckner	190	0.6%	\$120,238	38.6	\$392,553
40036 Lockport	118	0.4%	\$56,667	46.3	\$135,227
40007 Bethlehem	80	0.2%	\$51,250	46.7	\$121,667
Total	33,327		\$64,208	42.08	\$181,507

Source: Truven Health Analytics

Service Area Defined: Carroll, Henry, Oldham and Trimble Counties in Kentucky



Mortality

The following table shows mortality rates by several leading causes of death in each county:

BH La Grange

Age Adjusted Mortality Rates 2015-2019	Carroll	Henry	Oldham	Trimble	KY	USA
Total	1154.4	980.9	711.12	1028.7	924.7	726.3
Coronary Heart Disease	300.4	240.9	184.9	311.7	255.4	218.6
Cancer	244.7	203.3	151.1	203.3	190.9	156.4
COPD & Pneumonia	166.1	124.4	66.3	93.7	104.4	70.2
Accidents	116.1	107.3	56.9	111.6	95.7	70.2
Stroke	73.4	46.6	66.3	61.3	62.7	55.1
Mental and behavioural disorders	49.6	75.2	64.1	52.1	51.2	34.5
Diabetes	62.4	54.7	33.1	64.8	43.5	33.0
All Other Causes	113.5	96.8	76.7	83.1	120.8	88.2
Significantly Below KY Rates						
Significantly Above KY Rates						

Source: wonder.cdc.gov CDC Mortality Rates for 2015-2019

These rates are age-adjusted and signify the number of persons who expired per 100,000 population. The numbers in green are significantly below the Kentucky rates, while the numbers shown in red are significantly higher. These may indicate areas that are doing better (or worse) in the care of specific conditions. Thus, Oldham County's low death rate due to Coronary Heart Disease may show that residents are managing the disease effectively and receiving the appropriate care or they may be doing a better job of caring for themselves, thus reducing the number of deaths related to Coronary Heart Disease. Oldham County has a significantly lower mortality rate for the highlighted leading causes of death compared to both the state as wells the other counties in the service area.



Cancer Incidence Rates

Cancer Incidence rates are from the Kentucky Cancer Registry and cover a five-year span. Carroll, County has a higher than average incidence rate for both lung cancer gynecological cancer. Prostate cancer rates are above average in Oldham and Trimble counties. The high rate may be indicative of strong screening programs providing early detection for treatment.

Age Adjusted Cancer Incidence	KY	Carroll	Henry	Oldham	Trimble		
All Cancers	519.6	576.0	536.2	525.5	530.0		
Prostate	104.1	84.0	104.7	132.9	121.5		
Lung	91.0	131.7	87.4	64.8	90.8		
Breast	67.7	64.4	70.0	68.1	82.6		
Female Genitalia	54.4	71.1	36.2	39.5	57.2		
Skin	27.3	28.7	34.0	40.5	28.9		
Pancreas	13.5	17.6	11.4	16.0	22.7		
All Other Cancers	161.6	178.5	192.5	163.7	126.3		
	Significantly Below KY Rate						
	Significantly Above KY Rate						

Source: Ky Cancer Registry, cancer-rates.info/ky 2013-2017

Health Statistics and Rankings

Baptist Health La Grange collected health statistics and outcome measures from a wide variety of sources. The most recent data came from the Robert Wood Johnson County Health rankings, which were published in 2019. The following tables show health outcomes, health behaviors, clinical care availability, socioeconomic factors, and physical environment risks for each county in Baptist Health La Grange's service area. The rankings are based on the 120 counties in Kentucky. Oldham County is ranked No. 1. Availability of mental health providers is an issue for all counties in the service area. Carroll and Henry County have seen an increase in teen births since CY 2018. Low birth weight is borderline high for all counties and children in poverty is borderline high for all counties except Oldham.

Similar to the mortality and cancer incidence rates summaries, red highlights indicate a metric is significantly above Kentucky rates, and green highlights indicate a metric is significantly below Kentucky rates.



	Kentucky	Oldham (OL)	Trimble (TI)	Henry (HY)	Carroll (CO)
Health Outcomes	46	1	69	24	86
Length of Life		1	81	27	99
Premature death	9,700	5,600	11,400	8,900	12,600
Quality of Life		1	47	27	61
Poor or fair health	24%	15%	21%	21%	23%
Poor physical health days	5.1	3.7	4.6	4.8	5.1
Poor mental health days	5.0	3.9	4.7	4.8	4.9
Low birthweight	9%	7%	9%	8%	9%
Health Factors		1	50	27	78
Health Behaviors		1	40	8	47
Adult smoking	25%	16%	21%	21%	22%
Adult obesity	34%	22%	37%	29%	29%
Food environment index	7.0	8.6	8.2	8.1	6.1
Physical inactivity	29%	20%	15%	25%	10%
Access to exercise opportunities	71%	94%	62%	32%	72%
Excessive drinking	17%	19%	17%	16%	16%
Alcohol-impaired driving deaths	26%	20%	15%	25%	10%
Sexually transmitted infections	433.7	170.1	268.7	237.4	326.7
Teen births	34	9	38	37	55
Clinical Care		1	71	50	101
Uninsured	6%	4%	6%	7%	8%
Primary care physicians	1,520:1	1,660:1	4,280:1	2,000:1	2,680:1
Dentists	1,540:1	2,560:1	8,520:1	3,220:1	2,680:1
Mental health providers	440:1	1,090:1	4,260:1	2,300:1	1,790:1
Preventable hospital stays	5,949	3,534	6,501	5,097	9,367
Mammography screening	40%	49%	34%	39%	38%
Flu vaccinations	45%	52%	38%	43%	38%
Social & Economic Factors	ı	1	53		
High school graduation	90%	98%	93%	93%	98%
Some college	62%	76%	46%	48%	37%
Unemployment	4.3%	3.3%	4.3%	3.9%	4.1%
Children in poverty	22%	5%	21%	22%	25%
Income inequality	5.1	3.9	5.1	4.2	5.7
Children in single-parent households	34%	17%	42%	4%	41%
Social associations	10.7	6.3	10.5	11.2	9.3
Violent crime	222	82	34	30	92
Injury deaths	93	47	99	101	. 116
Physical Environment		79	34	61	. 98
Air pollution - particulate matter	10.7	11.9	11.2	11.2	11.1
Drinking water violations		No	No	No	No
Severe housing problems	14%	8%	11%	14%	20%
Driving alone to work	82%	85%	81%	80%	83%
Long commute - driving alone	30%	47%	40%	47%	21%
Source: Robert Wood Johnson, CountyHealthRankings.org 2020 County Rankings					
Data extracted: 2/2/21	Significantly	Below KY R	ate		
	Significantly	Above KY R	ate		



Primary Data

Baptist Health La Grange solicited public opinion on community health needs using a survey distributed via social media, the Baptist Health La Grange website, and in paper form. Survey responses, coupled with the information from the respective health departments, were considered as primary data. Hospital Leadership also reached out to government and nonprofit leaders for direct feedback regarding issues seen most often and acutely in the community.

There are three health departments responsible for the counties Baptist Health La Grange serves: the Oldham County Public Health Department (OCHD); the North Central District Health Department (NCDHD), which serves both Henry and Trimble counties, and the Three Rivers District Health Department (TRDHD), which serves Carroll County. BH La Grange works in partnership with the local health departments in the service area.

Community Healthcare Resources

There are a fairly limited number of healthcare resources in Baptist Health La Grange's service area, and even those are not distributed evenly. The Baptist Health La Grange Planning Department catalogued the various types and locations of these resources.

Hospitals

There are two hospitals in the service area and one psychiatric center: an acute care facility and a Critical Access Hospital, with a total of 90 licensed acute care beds and 30 skilled nursing beds. The following table lists both the hospitals in the service area.

Hospital	Туре	Licensed Beds Location
Carroll County Memorial Hospital	CAH	25 Carrollton
Baptist Health La Grange	ACUTE	90 La Grange
Kentucky Correctional Psychiatric Center	PSY	97 La Grange
Source: Kentucky Office of the Inspector General, Hospital Directory, as of 2/9/21		

Source: Kentucky Office of the Inspector General, Hospital Directory, as of 12/20/17

Carroll County Memorial Hospital (CCMH) is a Critical Access Hospital located off the Interstate 71 corridor on the Ohio River between Louisville and Cincinnati. This is a special hospital designation from the Centers for Medicare and Medicaid Services that acknowledges the need to have hospitals in rural communities that can serve basic needs and stabilize patients for transfers to tertiary facilities for more extensive care. Carroll County Memorial Hospital employs over 100 people, serving 14,000 people annually through outpatient services, 3,000 through inpatient services, and 12,000 through the emergency department.



Other Licensed Facilities

According to the Kentucky Office of the Inspector General, there are 16 licensed facilities other than hospitals in Oldham County. The list of facilities includes dialysis centers, rehab agencies, primary care, group homes and adult day cares as well as one diagnostic imaging center and outpatient therapy locations. There are two licensed facilities in Henry County, one in Trimble County and four in Carroll County, including a Long term care facility.

The Hope Health Clinic is an indigent care clinic located on Baptist Health La Grange's campus that was started through a coalition of local ministers and now is run by a Director and Board of Directors. It cares for indigent or underinsured patients, including undocumented aliens living in the area, for Oldham, Henry, Trimble, and Carroll counties. The hope health clinic partners with Baptist Health La Grange along with other nonprofit community partners including the Oldham County Health department and other local health departments. The Hope Health Clinic has five employees who oversee and coordinate the care of over 4,000 patients.

Health Departments

As stated earlier in this document, there are three separate health departments in Baptist Health La Grange's CHNA service area: the Oldham County Health Department; the North Central District Health Department which serves Shelby, Spencer, Henry, and Trimble counties; and the Three Rivers District Health Department, which serves Carroll, Owen, Gallatin, and Pendleton counties.

The Oldham County Health Department's mission is to protect and promote a healthy community through education, enforcement, and empowerment. To accomplish this, they control communicable disease, encourage healthy lifestyles, provide preventative screenings, and reduce hazards in the environment. The clinic provides adult health vaccinations, cancer screening, a cardiovascular disease program, a dental program, diabetes care, family planning services, a new parent visitation program called HANDS, immunizations, nutrition counseling, prenatal care, smoking cessation, sexually transmitted disease prevention, teen pregnancy and sexual disease counseling, tuberculosis screening, and well child exams, and administers the Women/Infant/Children (WIC) nutrition program for the county. The North Central District Health Department and the Three Rivers Health Department provide similar services.

Physicians

Baptist Health conducted a primary care strategic plan in 2018, including a physician manpower study that counts the number of physicians in its service area as defined by Stark II regulations, which is slightly different from the CHNA service area. This plan guides Baptist Health Louisville to recruit



and/or employ primary care to the area. The plan will be adjusted over time as strategic plans are implemented and patient access locations are opened throughout the service area.

Committee Discussion

During the Community Health Needs Assessment Committee meeting, members expressed their thoughts about several health concerns in the area and where Baptist Health La Grange should concentrate its resources over the next three years. The committee included senior hospital leadership and specific department directors.

After studying the primary and secondary data, the committee discussed the issues. The committee agreed that the results of primary data along with data collected by community partners would be beneficial in highlighting the most pressing needs of the community. Comparing primary data from the survey conducted in 2018 to the results of the survey in 2021 did highlight areas of concern. There were noted increases in the number of people who have been directly impacted individually or family members, friends by mental health issues as well as opioid use. Obesity ranked high as in the last assessment in both primary and secondary data sources. Cancer rates for prostate remain high in the service area as well.

The committee members briefly discussed the services Baptist Health LaGrange already provides as well as goals to improve maternal care access and prenatal care. The committee agree that both obesity and cancer are areas of concern that can be addressed through preventative screenings and other support services.



Prioritized Health Issues

The committee identified several community health issues. Using a voting methodology, the team then identified the top four the hospital will focus on over the next three years. They are:

- Obesity
- Cancer
- Maternal / Child Health
- Mental and Behavioral Health

Obesity was the top community need according to the final tally of votes. Obesity has a significant impact on other health issues such as cardiovascular disease, diabetes, pulmonary disease and joint deterioration. Through the combined efforts of medical professionals, schools, churches, and government agencies, we will be successful in educating and engaging individuals in caring for themselves. Kentucky has some of the highest rates in the nation for preventable health conditions and for behaviors that have been identified as unhealthy.

As cancer continues to be a leading cause of death in this service area, the committee ranked it as its second priority in terms of public health issues. Oldham County mortality levels are better than the state and national averages. The committee acknowledged the continued need for board-certified oncologists, easy access to cancer-related services, and screenings available for the early detection of cancer. Baptist Health La Grange has made great advancements in Oncology care since the last Community Health Needs assessment and plans to expand on current services and care offerings.

Looking at secondary data Maternal Child Health was identified as a high priority need. Low birth weight, teen births, and children in single parent households, along with high infant mortality rates are issues effecting the primary service area.

Mental and Behavioral Health issues and access to care has become a top need in the. Mental Health has a significant impact on other health issues, such as obesity, substance abuse disorders including alcohol and drugs as well as many other social determinates of health. The secondary data shows Mortality related to Mental and Behavioral Health disorders for every county in the service area is above the national and state incidence rate. The combined efforts of medical professionals, schools, churches and government agencies we will be successful in educating and engaging individuals in caring for themselves.

Communications Plan

The IRS guidelines for a Community Health Needs Assessment call for making the results of the process widely available. To meet this requirement, Baptist Health La Grange will publish this document on its website and make hard copies available to the public upon request. These results will be incorporated into Baptist Health's annual IRS tax form 990 submission.



Conclusions

Baptist Health La Grange will continue to use this Community Health Needs Assessment to allocate resources to improve the health of its service area. The committee will be working over the next three years to implement the actions items outlined in the Strategic Implementation Plan and assess, via the identified key measures, our success.

Strategic Implementation Plan

The strategic implementation plan is outlined by each prioritized health need, with a goal(s) for each need, and specific strategies to meet those goals.

Obesity

	Identified Health Need: Obesity					
Goal 1: Provi	de culturally-competent init	iatives to educate patients.				
Strategy	Action Plan	Evaluation Plan	Internal Resource(s)	External Partner(s)		
1.1 Translate	Translate educational materials on obesity into	Track the materials printed and provide	Translation Services	Hope Health Clinic		
Materials	Spanish and ensure materials are readily available.	materials to organizations serving the Latinx community.	Marketing			
1.2	Partner with Hope	Track the types of	BHLAG	Hope Health Clinic		
Community Partnership	Health Clinic to provide educational materials that address topics related to obesity.	materials provided and the number of patients to whom the materials are provided.	Administration			
1.3 Diabetes Prevention Program	Use National DPP to support healthy lifestyle modification goal of 5-7% weight loss and 150 minutes of weekly activity in order to prevent progression to Type 2 Diabetes Mellitus.	Track number of participants completing DPP and the number of participants meeting weight and activity goals, with 6-12 month follow-up repeat A1c indicating no progression towards Type 2 Diabetes Mellitus.	Diabetes Prevention Program	Medical groups making referrals		



Goal 2: Identi	Goal 2: Identify appropriate referrals for care to reduce obesity.				
Strategy	Action Plan	Evaluation Plan	Internal Resource(s)	External Partner(s)	
2.1 Online Risk Assessments	Offer healthy weight range assessments on the hospital website.	Track the number of assessments completed, including the percentage scoring as high-risk who are contacted by a BH Health provider.	Digital Marketing	(none)	
2.2 Health Fair Screenings	Offer screenings (weight checks, blood pressure, and glucose) at health fairs and other public events.	Track the number of assessments completed and the number of highrisk patients referred for follow-up.	BH LaG Community Engagement Digital Marketing	Community organizations hosting events	

Cancer

	Identified Health Need: Cancer				
Goal 1: Incre	ase the number of screenin	gs obtained for early cancer	detection.		
Strategy	Action Plan	Evaluation Plan	Internal Resource(s)	External Partner(s)	
1.1 Lung Cancer Screenings	Increase the number of low-dose CT scans.	Track the number of screenings and report annually, using data from Baptist Health hospitals and the CIN.	Decision Support CIN	American College of Surgeons' Committee on Cancer	
1.2 Breast Cancer Screenings	Increase the number of mammograms.	Track the number of screenings and report annually, using data from Baptist Health hospitals and the CIN.	Decision Support CIN	American College of Surgeons' Committee on Cancer	
1.3 Colon Cancer Screenings	Increase the number of colonoscopies.	Track the number of screenings and report annually, using data from Baptist Health hospitals and the CIN.	Decision Support CIN	(none)	



Goal 2: Provid	Goal 2: Provide education to increase cancer awareness.				
Strategy	Action Plan	Evaluation Plan	Internal Resource(s)	External Partner(s)	
2.1 Online Risk Assessments	Offer risk assessments on the hospital website for breast, colon, and lung cancers.	Track the number of assessments completed, including the percentage scoring as high-risk who are contacted by a BH Health provider.	Digital Marketing	(none)	
2.2 At-Large Risk Assessments	Offer options for the public to take risk assessments for breast, colon, and lung cancers through kiosks, iPads, and other mobile options to increase reach.	Track the number of assessments completed, including the percentage scoring as high-risk.	Community	Community organizations hosting events	
2.3 Educational Media	Create and disseminate educational media on topics related to cancer.	Track the number of views for videos on social media/You Tube, the audience reach for television, and number of downloads for the Baptist Health podcast.	Marketing Baptist Health Medical Group	(none)	

Goal 3: Redu	Goal 3: Reduce barriers to care for patients with cancer.				
Strategy	Action Plan	Evaluation Plan	Internal Resource(s)	External Partner(s)	
3.1	Use "We Are Baptist"	Track how many patients	BHLOU Cancer	(none)	
Address	grant funding to address	screen for food scarcity	Committee		
Food	food insecurity with	and address immediately			
Insecurity	oncology patients.	by providing groceries	BHLAG Cancer		
		versus having patients	Committee		
		wait for resources.			
			Baptist Health		
			Louisville		
			Foundation		
3.2	Provide transportation to	Track the number of	BHLOU Cancer	LYFT	
Transpor-	patients seeking	rides provided to	Committee		
tation	treatment for cancer.	oncology patients.		Kentuckiana Cancer	
Assistance			BHLAG Cancer	Research	
			Committee	Foundation	
			Baptist Health		
			Foundation		



3.3 Support Groups	Address the specific social support needs of patients with cancer by hosting community support groups.	Track the number of support groups and the attendees at each group.	BHLOU Cancer Committee BHLAG Cancer Committee	(none)
3.4 Community Partnerships	Develop community partnerships to reach community members who may not be aware of the importance of early cancer detection.	Solicit feedback from community partners regarding what type of information/materials are needed to improve cancer awareness with their patients.	BHLAG Administration	Hope Health Clinic Oldham County Health Department North Central District Health Department

Maternal and Child Health

Identified Health Need: Maternal and Child Health

Goal 1: Provide education to mothers and other infant caregivers to influence factors that will reduce infant morbidity and mortality.

morbidity and mortality.					
Strategy	Action Plan	Evaluation Plan	Internal Resource(s)	External Partner(s)	
1.1 Safe Sleep	Use discharge instructions to educate mothers and other caregivers on safe infant sleep practices.	Ensure 100% of new mothers are provided with safe sleep recommendations in discharge instructions. Nurses in appropriate areas will receive annual education module to ensure understanding of recommendations. Review ways to test for efficacy of safe sleep education for infant	Women's Center nurses	Cribs for Kids Health insurance companies	
		caregivers.			



1.2	During pre-natal office	Track the number of	BHMG Providers	StrongWell
Smoking	visits, providers	patients for whom		
Cessation	document smoking status in the chart. Providers educate mothers on effect of smoking on infant health and provide smoking cessation information via the after-visit summary. Offer smoking cessation classes (Freedom from Smoking) open to the community when pandemic restrictions allow.	smoking cessation information is provided. Track the number of participants in Freedom from Smoking classes.	Respiratory Therapy	American Lung Association
1.3 Address Substance Use Disorder	Act as a pilot facility for the KY State Aim program. Screen mothers and newborns for substance use disorder by tracking how many babies received care for neonatal abstinence syndrome (NAS) or had an NAS diagnosis.	Provide data to state and develop expansion plan once pilot program has completed.	Women's Center nurses	Kentucky Perinatal Quality Collaborative (KyPQC) Alliance for Innovation on Maternal Health

Goal 2: Implement post-partum hospital protocols to improve maternal and infant health.					
Strategy	Action Plan	Evaluation Plan	Internal Resource(s)	External Partner(s)	
2.1 Breast Feeding	Improve rates of mothers who exclusively breast feed. Educate nurses on charting to clarify when infants are supplemented with	Track the rates of exclusive breast-feeding in subsequent years versus baseline.	Women's Center nurses	Mommy Express	
	breast milk versus formula.				



2.2	Implement ERAS	Track reduced utilization	Pharmacy	(none)
ERAS Post	(Enhanced Recovery	of opioids.		
C-Section	After Surgery) for		Women's Center	
	mothers who undergo		nurses	
	caesarian sections to			
	reduce maternal need			
	for opioid prescriptions.			

Mental and Behavioral Health

Identified Health Need: Mental and Behavioral Health					
0.14.1		DI con ton			
Goal 1: Improve access to behavioral health services.					
Strategy	Action Plan	Evaluation Plan	Internal Resource(s)	External Partner(s)	
1.1	For those patients not	For each action item, the	Baptist Health	TBD	
Expand In-	comfortable receiving	evaluation plan is:	Medical Group		
Person	behavioral health				
Services	services virtually or who	1. Onboard behavioral	System Behavioral		
	do not have the option	health staff for primary	Health		
	to access virtual care,	care offices by end fiscal			
	expand in-person	year 2022. Track the			
	behavioral health	number of patients seen			
	services through two	by these staff.			
	main avenues:				
		2. Identify locations for			
	1. Add behavioral health	freestanding clinics,			
	providers (like social	allocate expenses for			
	workers) to existing	space renovation, and			
	primary care practices.	begin seeing patients.			
		Track the number of			
	2. Design freestanding	patients seen at			
	behavioral health clinics	freestanding clinics.			
	with a				
	psychiatrist/psychologist,				
	advanced care provider,				
	and social worker.				



1.2 Expand Virtual	When in-person behavioral health services are not	Track the number of number of patients receiving behavioral	Baptist Health Medical Group	TBD
Health	available, provide access to behavioral health through virtual care.	health services through virtual health.	System Behavioral Health	
1.3 Develop Community Partnerships	Recognizing that community behavioral health needs extend beyond current patients, partner with community organizations that can provide different/additional resources to the community.	Evaluation plans will be flexible to depend on services offered by the community partner. This may include providing materials, expert speakers, space for support groups, physician privileges at BH hospitals to allow for consults, etc. Track outcomes of partnerships.	System Behavioral Health Hospital Behavioral Health	The Brooke

Goal 2: Increa	se education on mental hea	lth to reduce stigma.		
Strategy	Action Plan	Evaluation Plan	Internal Resource(s)	External Partner(s)
2.1	Add behavioral health	Track the number of	Digital Marketing	(none)
Add	risk assessments for	assessments completed,		
Behavioral	anxiety and depression	including those who are	System Behavioral	
Health	on hospital website.	contacted by a BH Health	Health	
Online Risk				
Assessments	assessments for mental			
	health in the same			
	manner as physical			
	health conditions			
	improves perception that			
	mental health is as			
	important as physical			
	health.			
	Add phone number for			
	National Suicide Hotline			
	on the landing page for			
	the behavioral health			
	assessments.			



2.2 Suicide Awareness	To cultivate dialogue on suicide awareness, continue messaging and	Track the types of communication on suicide awareness.	Digital Marketing System Behavioral	National Alliance on mental illness (NAMI)
	campaigns every September during national Suicide Prevention Awareness month. Where possible, work with in-person teams to implement initiatives like "Chalk the Walk" to raise awareness and reduce stigma.		Health Marketing	
2.3 Community Education at Events	Provide education to community about behavioral health influences, like stress and anxiety. At community events, present mental health as important as physical health by providing materials and talking to community members.	Track the number of events where information on behavioral health is provided.	Hospital Behavioral Health	TBD
2.4 Internal Education	Educate providers and staff (including those outside behavioral health) on behavioral health services provided by the system and what community resources available to patients.	Track the number of practices educated on behavioral health resources and develop a plan for ongoing education on resources.	System Behavioral Health Hospital Case Management	(none)



Appendix A – Data Sources

Health Departments

Oldham County Public Health Department http://oldhamcountyhealthdepartment.org/

North Central District Health Department (Shelby and Spencer counties) http://www.ncdhd.com/

Three Rivers District Health Department http://www.trdhd.com/

Kentucky Department of Public Health http://chfs.ky.gov/dph/

National Sources

Robert Wood Johnson Foundation County Health Ranking and Roadmap http://www.countyhealthrankings.org

Centers for Disease Control and Prevention http://www.cdc.gov/

Rural Assistance Center http://www.raconline.org/states/kentucky.php

U.S. Department of Health and Human Services – *Healthy People 2020* http://healthypeople.gov/2020/

U.S. Department of Health and Human Services – Community Health Status Indicators http://www.communityhealth.hhs.gov/homepage.aspx



State Sources

CEDIK – Community & Economic Development Initiative of Kentucky http://www2.ca.uky.edu/CEDIK/CountyDataProfiles

Foundation for a Healthy Kentucky's Kentucky Health Facts http://www.kentuckyhealthfacts.org/

Kentucky Department of Public Health's Center for Performance Management http://chfs.ky.gov/dph/CenterforPerformanceManagement.htm

Kentucky Public Health Association http://www.kpha-ky.org/

Kentucky Hospital Association http://www.kyha.com/

Kentucky Office of the Inspector General http://chfs.ky.gov/os/oig/

Kentucky State Data Center http://ksdc.louisville.edu/

Seven Counties Services, Inc. http://www.sevencounties.org/

Kentucky Cancer Registry https://www.kcr.uky.edu/



Appendix B – 2018 Baptist Health La Grange Public Survey Instrument

1. Please select the top 3 health challenges you face.
Cancer
Diabetes
Overweight/obese
Lung disease
High blood pressure
Stroke
Heart disease
Joint pain or back pain
Mental health issues (depression, anxiety, etc.)
Alcohol overuse
Drug addiction (prescription, illegal, etc.)
Infectious disease (Hepatitis A/B/C, HIV, etc.)
Contagious disease (COVID)
I do not have any health challenges
Other
2. Please select the top 3 health challenges our community faces.
Please select the top 3 health challenges our community faces. Healthcare access (hospital, healthcare provider, ambulance, etc.)
Healthcare access (hospital, healthcare provider, ambulance, etc.) Social determinants (housing/homelessness, economic stability, transportation, education, hunger,
Healthcare access (hospital, healthcare provider, ambulance, etc.) Social determinants (housing/homelessness, economic stability, transportation, education, hunger, ethnicity/race)
Healthcare access (hospital, healthcare provider, ambulance, etc.) Social determinants (housing/homelessness, economic stability, transportation, education, hunger, ethnicity/race) Prevention Services (education, screening, etc.)
Healthcare access (hospital, healthcare provider, ambulance, etc.) Social determinants (housing/homelessness, economic stability, transportation, education, hunger, ethnicity/race) Prevention Services (education, screening, etc.) Environmental quality (air, water, parks, etc.)
Healthcare access (hospital, healthcare provider, ambulance, etc.) Social determinants (housing/homelessness, economic stability, transportation, education, hunger, ethnicity/race) Prevention Services (education, screening, etc.) Environmental quality (air, water, parks, etc.) Injury and violence (crime, guns, abuse, neglect, car accidents, etc.)
Healthcare access (hospital, healthcare provider, ambulance, etc.) Social determinants (housing/homelessness, economic stability, transportation, education, hunger, ethnicity/race) Prevention Services (education, screening, etc.) Environmental quality (air, water, parks, etc.) Injury and violence (crime, guns, abuse, neglect, car accidents, etc.) Substance use disorders (prescription drugs, illegal drugs, alcohol)
Healthcare access (hospital, healthcare provider, ambulance, etc.) Social determinants (housing/homelessness, economic stability, transportation, education, hunger, ethnicity/race) Prevention Services (education, screening, etc.) Environmental quality (air, water, parks, etc.) Injury and violence (crime, guns, abuse, neglect, car accidents, etc.) Substance use disorders (prescription drugs, illegal drugs, alcohol) Tobacco use (including secondhand smoke exposure)
Healthcare access (hospital, healthcare provider, ambulance, etc.) Social determinants (housing/homelessness, economic stability, transportation, education, hunger, ethnicity/race) Prevention Services (education, screening, etc.) Environmental quality (air, water, parks, etc.) Injury and violence (crime, guns, abuse, neglect, car accidents, etc.) Substance use disorders (prescription drugs, illegal drugs, alcohol) Tobacco use (including secondhand smoke exposure) Mental Health (depression, anxiety, dementia, etc.)
Healthcare access (hospital, healthcare provider, ambulance, etc.) Social determinants (housing/homelessness, economic stability, transportation, education, hunger, ethnicity/race) Prevention Services (education, screening, etc.) Environmental quality (air, water, parks, etc.) Injury and violence (crime, guns, abuse, neglect, car accidents, etc.) Substance use disorders (prescription drugs, illegal drugs, alcohol) Tobacco use (including secondhand smoke exposure) Mental Health (depression, anxiety, dementia, etc.) Heart disease, stroke, diabetes, high blood pressure
Healthcare access (hospital, healthcare provider, ambulance, etc.) Social determinants (housing/homelessness, economic stability, transportation, education, hunger, ethnicity/race) Prevention Services (education, screening, etc.) Environmental quality (air, water, parks, etc.) Injury and violence (crime, guns, abuse, neglect, car accidents, etc.) Substance use disorders (prescription drugs, illegal drugs, alcohol) Tobacco use (including secondhand smoke exposure) Mental Health (depression, anxiety, dementia, etc.) Heart disease, stroke, diabetes, high blood pressure Cancer
Healthcare access (hospital, healthcare provider, ambulance, etc.) Social determinants (housing/homelessness, economic stability, transportation, education, hunger, ethnicity/race) Prevention Services (education, screening, etc.) Environmental quality (air, water, parks, etc.) Injury and violence (crime, guns, abuse, neglect, car accidents, etc.) Substance use disorders (prescription drugs, illegal drugs, alcohol) Tobacco use (including secondhand smoke exposure) Mental Health (depression, anxiety, dementia, etc.) Heart disease, stroke, diabetes, high blood pressure Cancer Infectious disease (Hepatitis A/B/ C, HIV, etc.)
Healthcare access (hospital, healthcare provider, ambulance, etc.) Social determinants (housing/homelessness, economic stability, transportation, education, hunger, ethnicity/race) Prevention Services (education, screening, etc.) Environmental quality (air, water, parks, etc.) Injury and violence (crime, guns, abuse, neglect, car accidents, etc.) Substance use disorders (prescription drugs, illegal drugs, alcohol) Tobacco use (including secondhand smoke exposure) Mental Health (depression, anxiety, dementia, etc.) Heart disease, stroke, diabetes, high blood pressure Cancer Infectious disease (Hepatitis A/B/ C, HIV, etc.) Contagious disease (COVID)



	k 3 items needed to improve the health of our community.
	Access to healthy food (fresh produce)
	Job opportunities
	Mental health services
	Recreation facilities (parks, community activities)
	Transportation
	Wellness services (Employee or Insurance sponsored)
	Specialty physicians
	Free or affordable health screenings
	Safe places to walk/play
	Substance use disorder rehabilitation services
	Access to my doctor/healthcare provider
	I don't know
	Other
n v	vhich county do you live?
	vhich county do you live? Bullitt
	Bullitt
	Bullitt
	Bullitt Carroll Henry
	Bullitt Carroll Henry Jefferson
	Bullitt Carroll Henry Jefferson Oldham
	Bullitt Carroll Henry Jefferson Oldham Shelby
	Bullitt Carroll Henry Jefferson Oldham Shelby Spencer
	Bullitt Carroll Henry Jefferson Oldham Shelby Spencer Trimble
	Bullitt Carroll Henry Jefferson Oldham Shelby Spencer Trimble
	Bullitt Carroll Henry Jefferson Oldham Shelby Spencer Trimble Other



6. Where do you receive your medical care (select all that apply)?
Emergency Room
Health Department
Primary care Provider's office
Urgent or Express Care Clinic
Virtual care/Telemedicine
7. How would you describe your overall health?
Excellent
Good
○ Fair
Poor
8. Are you receiving the medical care you need?
○ Yes
○ No
9. What issues prevent you from accessing the care you need (select all that apply)?
No issues prevent me from accessing the care I need
Cultural/religious beliefs
Don't know how to find doctors
Don't understand the need to see a doctor
Fear (e.g., not ready to face/discuss health problem)
Lack of availability of doctors
Language barriers
No insurance and unable to pay for the care
Transportation
Unable to pay co-pays/deductibles
Other



10. Do you have access to fresh fruits and vegetables?
○ Yes
○ No
11. Which of the following preventative procedures have you had in the past 12 months (select all that apply)?
Blood pressure check
Blood sugar check
Bone density test
Cardiovascular screening
Cholesterol screening
Colon/rectal exam
Dental cleaning/X-rays
Flu Shot
COVID 19 vaccine
Hearing screening
Mammogram (if female)
Pap smear (if female)
Physical exam
Prostate cancer screening (if male)
Skin cancer screening
Vision screening
None of the above
12. Within the last three years, have you or someone you know been affected by opioid substance abuse?
○ Yes
○ No
13. Have you been diagnosed with COVID 19?
Yes
○ No



14.	Do	you see housing as an issue in your area?
		Yes
		No
15.	Wh	at is your regular source of transportation?
		Bicycle
		Car
		Motorcycle
		Public transportation
		Walk
		Other
16	Hav	ve either you or an immediate family member (spouse, parent grandparent, child, brother, or
10.		er been diagnosed with any of the following health conditions (select all that apply)?
		Alcoholism
		Anxiety
		Arthritis
		Autism
		Breast Cancer
		Cervical cancer
		Colon cancer
		COPD
		COVID 19
		Depression
		Diabetes
		Drug addiction
		Emphysema
		Heart disease/heart attack
		Heart failure
		High blood pressure
		High cholesterol
		Liver disease
		Lung cancer



Multiple Sclerosis
Obesity
Peripheral artery disease
Prostate cancer
Skin cancer
Stroke
None
Other
17. What type of insurance do members of your household have (select all that apply)?
Insurance provided through your employer
Medicare
Medicaid
No insurance coverage (uninsured)
Private insurance
Other
18. Please choose all the statements that apply to you
l abuse or overuse prescription drugs
I have access to a wellness program through my employer
I eat at least five servings of fruit or vegetables per day
l eat fast food more than once per week
I exercise at least three times per week
I have more than two alcoholic drinks per day
I get a flu shot every year
I have been vaccinated for COVID 19
I smoke cigarettes, e cigarettes, vape or use other nicotine products
I use illegal drugs
I use sunscreen or protective clothing for planned time in the sun
None of the above apply to me



19. What is your age?	
0 - 14	
O 15 – 17	
18 – 24	
25 – 34	
35 – 54	
55 -64	
O 65+	
20. What is your sex?	
a. Male	
b. Female	
21. What is your annual household income?	
Less than \$15,000	
\$15,000 - \$25,000	
\$25,000 - \$ 50,000	
\$50,000 - \$75,000	
\$75,000 - \$100,000	
Over \$100,000	
22. What is the highest level of education you have	e attained?
Less than high school	
Some high school	
High school degree	
Some college/Associates degree	
Bachelor's degree or higher	
23. How would you describe your race?	
White non-Hispanic	
Black non-Hispanic	
Hispanic	
Asian & Pacific islander non-Hispanic	
Other	



Appendix C – 2018 - 2021 SIP Results

Baptist Health LaGrange Strategic Implementation Plan 2018-2021

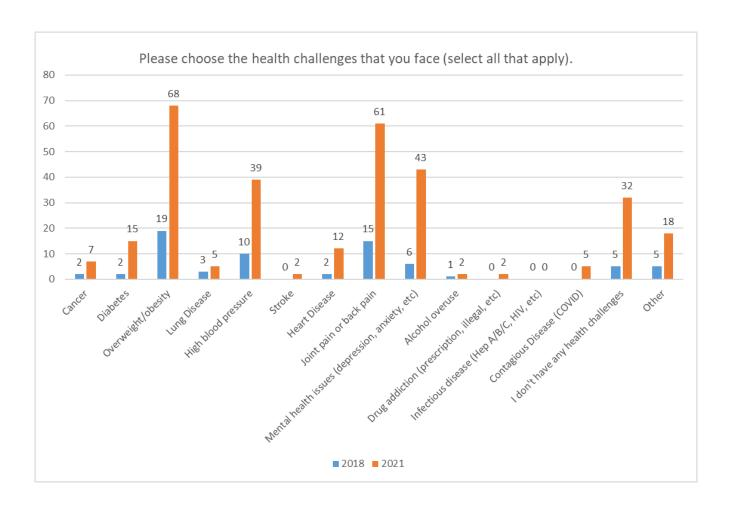
Identified Health Needs	Goals	Results			
Obesity	Enhance public understanding of their own obesity risk with a focus on the importance of lifestyle changes to improve health outcomes	Implemented Health Weight Survey Online Implemented Referral Program to the Diabetes Prevention program BHMG implemented assessment program for patients with a BMG >25 Attended Community Health fairs to promote health weight			
Opioid Abuse	Equip providers with knowledge, skills, tools and attitudes to safely prescribe opioids for analgesia	Utilized Baptist Health Opioid Measurement Committee to evaluate and educate providers.			
Cancer	Enhance education and screening opportunities	Promoted BH Louisville website containing education tools and videos. Community Health Fairs promoting screens and providing education. Provided online Cancer assessment risk tool BHMG Cancer screening and referral program			

		2018			2019		2020		
Screenings	Screens	Visits	% Pts Screened	Screens	Visits	% Pts Screened	Screens	Visits	% Pts Screened
BMI > 25	8,829	13,340	66%	15,677	22,534	70%	8,130	12,472	65%
Colonoscopy	3,727	5,674	66%	5,414	10,222	53%	3,545	5,419	65%
Lung Screening	699	2,183	32%	1,379	4,398	31%	690	2,150	32%
Mammography	2,327	3,445	68%	4,698	6,116	77%	2,205	3,072	72%



Appendix D – Baptist Health LaGrange CHNA Survey Results 2018 vs 2021

*Graphs with 0 results for 2018 indicate a question new in 2021.





*New Questions for 2021

